
Name _____

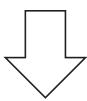
Date _____

Each shape is 1 whole. Estimate to equally partition the shape and shade to show the given fraction.


1. 1 half



Α



В




С



D

2. 1 fourth



Α



В




С




D

3. 1 third



Α



В




С



D

4. Each of the shapes represents 1 whole. Match each shape to its fraction.

1 fifth



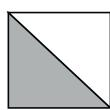
1 twelfth



1 third




1 fourth



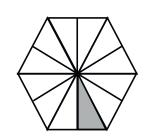
1 half



1 eighth



1 tenth



1 sixth

